


# High Performance Liquid Chromatograph Preparative System Preparative HPLC System



### From Preparative LC to Purification and Powderization

### Purification Enters the Next Era

Shimadzu provides a wide variety of preparative LC options including a combined analytical/preparative configuration, LPGE system, and automated recycling. The Crude2Pure system enables purification and powderization of multiple fractions. Shimadzu's renewed product portfolio in the field of preparative LC fully supports the entire process from separation to collection, purification, and powderization of target compounds.

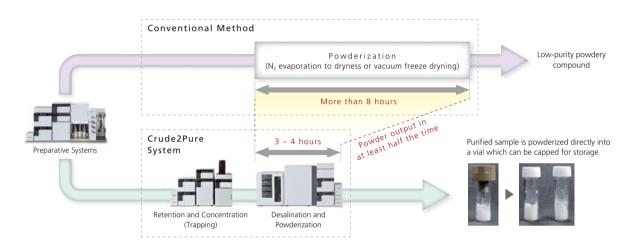


### **Automated LC Purification System**

Traditional methods for compound purification such as evaporation or freeze drying can take up to 24 hours and often result in a final powder with low purity. The Crude2Pure system uses an innovative trapping and concentration step followed by elution and drying to greatly reduce the time it takes to obtain pure compound powder from an HPLC fraction.

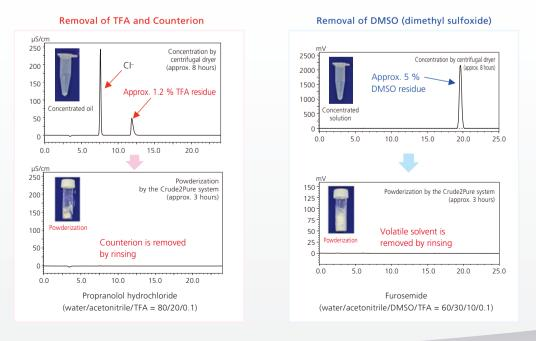
### Automated Powderization by the Crude2Pure System

More than eight hours are required to remove solvents from the collected HPLC fractions, and for those with a high aqueous content, it can take up to 24 hours. The Crude2Pure system produces powderized sample in 3-4 hours by first concentrating the compound in the trapping station, then manually transferring it to the recovery station for washing, elution, and drying to a pure powder.



### **Counterion and Volatile Solvent Removal**

When drying target compounds, it can be difficult to achieve a pure powder if residual solvents are present or if the compound remains in an acidic or basic form. The Crude2Pure system can perform a freebasing step to remove counterions and more easily produce pure powder.



### **Preparative LC System**

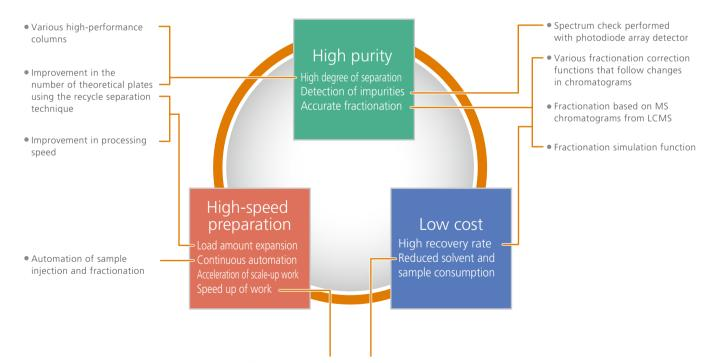
### Scale-Up Processes

- Consideration of separation conditions using an analytical column
- Consideration of load amount expansion improvement conditions using an analytical column
- Confirmation of chromatogram pattern reproducibility using a preparative column
- Consideration of fractionation conditions using a preparative column and fraction purity check using an analytical column that includes reconfirmation of the chromatogram pattern



• Automated continuous preparative purification with a preparative column

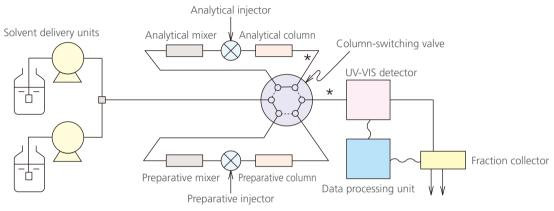




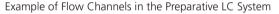
Improved efficiency with a combined analytical/preparative system

### More Efficient Processes from Consideration of Conditions to Scaling Up

Starting the scale-up processes from the analytical column size and performing these processes with the same instrument help reduce the consumption of mobile phase solvent and sample as well as operational training costs. With the Prominence preparative system, in addition to handling both analytical and preparative isocratic elution, the flow channels can be configured to handle both analytical and preparative gradient elution.



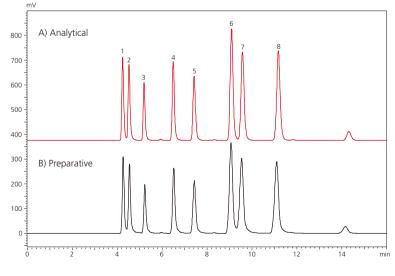
\* Analytical samples pass through piping created with 0.3 mm inner diameter tubes.



The same column resins are commonly used in both analytical and prep for scale-up optimization.

The Prominence Prep system offers the user the ability to utilize a wide selection of prep columns by virtue of pressure tolerance to 42 MPa at a flow rate up to 100 mL. The figure below shows the

typical example of a comparison between an analytical chromatogram (4.6 mml.D.) and a preparative chromatogram (20 mml.D.) with 5  $\mu$ m particle, 250 mm length columns. The elution patterns indicate the system is suitable in providing an effective scale-up environment.



Example of scale-up with the same column resins

#### [ Analytical / Preparative Conditions ]

	and the second
Column	: Shim-pack PREP-ODS(H) Kit
	A) 250 mmL. × 4.6 mml.D., 5 μm
	B) 250 mmL. × 20 mml.D., 5 μm
Mobile phase	: 0.1% formic acid / methanol = $1/9 (v/v)$
Flow rate	: A) 0.8 mL/min
	B) 15 mL/min
Temperature	: Room temperature
Detection	: Absorbance 254 nm
Peaks	: 1: Benzoic acid
	2: 2-naphthol
	3: Benzene
	4: Naphthalene
	5: Biphenyl
	6: Phenanthrene
	7: Anthracene
	8: Fluoranthene

### **Recycle Separation Technique Increases Efficiency**

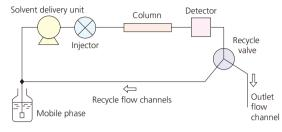
The cost of preparative columns increases with their size. In order to reduce costs, relatively cheap column of lengths that are unlikely to produce a high level of separation are often used. Even in such cases, however, there is a method that can be used to improve the separation capacity: recycle separation (closed loop recycling). This method involves reintroducing an eluate band containing the target components eluted from the separation column into the column inlet, which makes it possible to achieve the same result that would be achieved by lengthening the column.

To effectively perform recycle separation, it is important to reduce the dispersion of the sample component band outside the column. With the Prominence preparative system, reducing the internal volume of the solvent delivery unit enables the creation of a high-efficiency system with the number of theoretical plates exceeding one million.

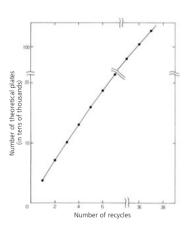
Example in Which One Million Theoretical Plates are Exceeded on the 36th Elution (LC-20AR Semi-Preparative Recycle System)

Column: Mobile phase: Flow rate: Sample:





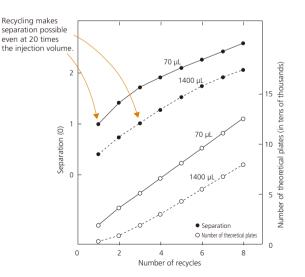
Flow Channels Used for Closed Loop Recycling



### **Increased Preparative Processing Speed**

Although recycle separation is perceived as being a time-consuming technique, in the separation of neighboring components as shown in the example on the right, using recycle separation with a large sample volume may make it possible to increase the preparative processing speed.

For example, if n-butyl/n-propylbenzene is obtained using a Shim-pack GPC-2001C column with a resolution (Rs) of 1, then the sample injection volume does not exceed 70 µL. If the injection volume is increased by a factor of 20, although the resolution decreases to 0.4, it increases to 1 on the third recycle, and the processing speed is increased by a factor of 6. Also, the number of theoretical steps initially improves by factors of 3 and 2, respectively. When the sample volume is 1,400 µL reflects the way that the adverse influence of band dispersion at the time of injection decreases as recycling progresses.



Example in Which Recycle Separation with a Semi-Preparative GPC Column Improves the Preparative Processing Speed (LC-20AR Recycle System)

Column Shim-pack GPC-2001C (300 mmL. × 20 mml.D.) Mobile phase: Chloroform Flow rate: 3 mL/min n-Butyl/n-Propylbenzene Sample:

### Solvent Delivery Units for a Wide Variety of Needs

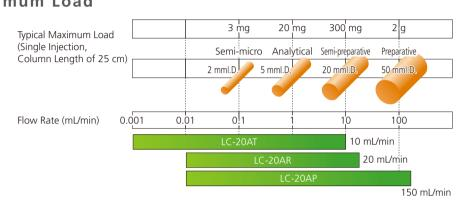
While conducting high-precision analysis on a daily basis, would like to perform semi-preparation when necessary...

Would you like to scale up to high-volume preparation with one system...

The preparative system responds to these needs across a wide range of flow rates.

### Typical Values for Maximum Load

Typical values of the total component weight for a single injection performed by a 250 mm column, where the target component is (1) highly soluble in the mobile phase, (2) separated from contaminating components, and (3) subjected to ion suppression, are indicated on the right. With isocratic elution, these values are basically proportional to the volume of the column.





### Supports a Range of Applications from High-PrecisionAnalytical to Semi-Preparative

- **LC-20AT** This solvent delivery unit can handle flow rates ranging from those used in analytical scale to those used in semi-preparative (up to 10 mL/min).
  - High-precision analysis is possible even in the semi-micro flow-rate range.



### Supports Semi-Preparative and Recycle Preparative

- **LC-20AR** This solvent delivery unit can handle flow rates as high as those used in semi-preparative scale (up to 20 mL/min).
  - Using a recycle kit enables semi-preparative recycling.



### Supports Large-Scale Preparative Fractionation

- **LC-20AP** High flow rates (up to 150 mL/min) enable highly efficient, large-scale preparative fractionation.
  - Large-scale preparation and superior of solvent delivery fully support the preparative fractionation workflow, including scaling up to large preparation or assessing purity after preparation.
    - Combine with an FCV-200AL low-pressure gradient unit (see pages 13 to 15) to perform gradient analysis using up to four mobile phases.

#### Specifications

•			
	LC-20AT (228-45001-xx)	LC-20AR (228-45275-xx)	LC-20AP (228-45150-xx)
Solvent delivery method	Parallel-type double plunger	Series-type double plunger	Series-type double plunger
Plunger capacity	Primary side: 47 µL, Secondary side: 23 µL	47 μL	250 μL
Maximum discharge pressure	40 MPa	49 MPa	42 MPa
Flow rate setting range	0.001 to 10.000 mL/min	0.01 to 20.00 mL/min	0.01 to 150.00 mL/min
Flow rate accuracy	No more than ±2% or ±2 µL/min, whichever is greater (0.01 to 5 mL/min)	No more than ±1% or ±10 µL/min, whichever is greater (0.1 to 5.0 mL/min)	No more than ±1% (1 mL/min, 10 MPa)
Flow rate precision	No more than 0.06% RSD or 0.02 min SD, whichever is greater	No more than 0.08% RSD or 0.02 min SD, whichever is greater	No more than 0.1% RSD or 0.02 min SD, whichever is greater
Constant pressure solvent delivery	Supported	Supported	Supported
Plunger rinsing mechanism	Syringe or rinsing pump (228-45568-91)	Syringe or rinsing pump (228-39625-41)	Syringe or rinsing pump (228-39625-41)
Operating temperature range	4 to 35°C	10 to 40°C	4 to 35°C
Dimensions, weight	W260 × D420 × H140 mm, 11 kg	W260 × D500 × H140 mm, 16 kg	W260 × D500 × H210 mm, 19 kg
Power requirements	AC 110 V, 230 V, 150 VA, 50/60 Hz	AC 110 V, 230 V, 150 VA, 50/60 Hz	AC 110 V, 230 V, 400 VA, 50/60 Hz

### High Purity and a High Recovery Rate - Achieving High Levels to Meet Preparative LC Requirements

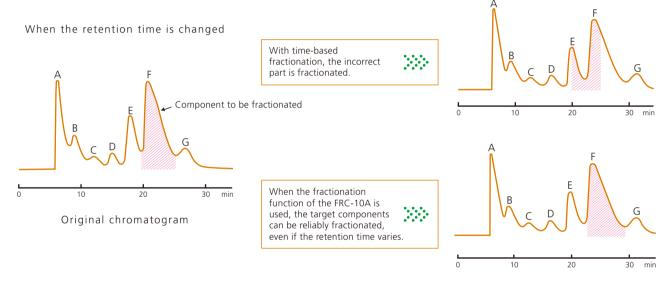
### The FRC-10A - A Fraction Collector That Adapts to Changes in Chromatograms

### Meeting a Wide Range of Needs

This fraction collector can be used over a wide range of flow rates, covering small and large-scale preparative work. It adapts to various applications, such as simple manual preparation performed while viewing chromatograms, and automated continuous preparation performed in combination with an autosampler.

### Reliable Tracking of Changes in Elution Patterns

In continuous preparative work, the peak separation patterns and peak shapes may vary due to fluctuations in the ambient temperature, the composition of the mobile phase, or the sample load. In addition to time-based fractionation and peak-detection fractionation, by using unique fractionation functions such as the band method, the FRC-10A allows target components to be fractionated with high purity and a high recovery rate.



## Fraction Collector



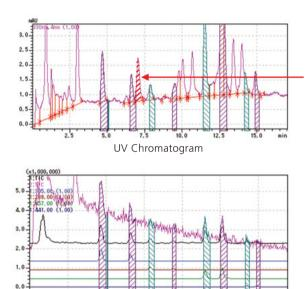
#### Specifications

	FRC-10A (228-45070-xx)
Drive system	Arm-movement X-Y system
Maximum number of fractions	16 to 144 (depending on the type of rack used)
Collection method	Solenoid valve (fraction collector head with valve) or nozzle
Collection method	(fraction collector head)
Maximum flow rate	150 mL/min
Fractionation mode	Set as a combination of the basic mode (initial parameters) and
Fractionation mode	time-program mode (14 parameters)
Cooling function	Possible with sample cooler L (228-45064-91)
Ambient temperature range	4 to 35°C
Dimensions, weight	W260 × D420 × H280 mm, 15 kg
Power requirements	AC 110 V, 230 V, 100 VA, 50/60 Hz

Fraction Collector Heads, Racks, and Collection Tubes (Optional) See page 27 for details.

### Preparative LCMS - High-Efficiency Preparation Based on a MS Trigger

With LCMS becoming increasingly common, a great deal of attention is being paid to fractionation and purification in which MS is used as a trigger to achieve the precise fractionation of target compounds. The high selectivity of the LCMS-2020 enables the highly efficient recovery of target components from samples containing a large number of contaminants, and makes it easy to scale up from analytical to preparative.



MS Chromatogram



Fractionation performed using UV chromatograms depends on retention times and peak integration. For this reason, not only are the fractionation conditions complex, but the peaks for components other than the target compounds are fractionated, and high-efficiency preparation may not be possible.



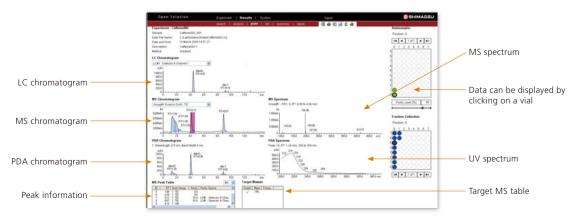
In preparation based on MS chromatograms, because the masses of the target compounds are specified, reliable fractionation is possible with simple fractionation conditions.

### All Steps from Fractionation to Data Display Possible with Optional "Open Solution" Preparative/Analytical Software

The open-access function of the optional Open Solution preparative/analytical software uses a Web browser, making it possible to execute analysis and fractionation with simple operations. Regarding fractionation results, the vials and

2.5

collection tubes displayed visually are linked to data such as MS chromatograms and MS spectra. As a result, by just clicking on a vial for example, it is possible to quickly ascertain information related to fractionated compounds.



### **Detectors That Support High-Purity Preparation**

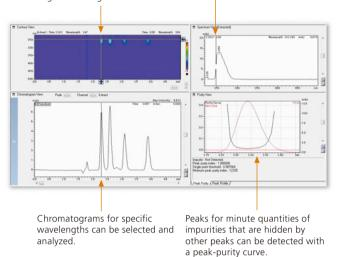
### Photodiode Array UV-VIS Detector

SPD-M20A



- A high-sensitivity 3D UV-VIS detector optimized for detecting impurity peaks.
- While continuing the original analysis, it is possible to perform repeat analysis and library searches on the peak spectra that have been eluted by that stage.
- Automatic wavelength accuracy checks encompassing the UV region can be performed on four wavelengths, increasing the reliability of the acquired spectra.

Contour plots enable the estimation of peak overlaps and optimum wavelengths, which was not possible with a single-wavelength monitor. Spectra corresponding to a specific time period can be analyzed.



- A UV-VIS detector designed for high sensitivity, with a noise of level of 0.5  $\times$  10<sup>-5</sup> AU max.
- Superior linearity allows use across a wide range of concentrations, covering analytical and preparative work.

## UV-VIS Detectors SPD-20A/20AV



#### Specifications

	SPD-20A (228-45003-xx)	SPD-20AV (228-45004-xx)	SPD-M20A (228-45005-xx)
Light source	Deuterium (D2) lamp	Deuterium (D2) lan	np, tungsten (W) lamp
Wavelength range	190 to 700 nm	190 to 900 nm	190 to 800 nm
Bandwidth, slit width	8 nm		1.2 nm (high-resolution mode)
Bandwidth, siit width			8 nm (high-sensitivity mode)
Wavelength accuracy		1 nm max.	
Wavelength precision		0.1 nm max.	
Noise	$0.5 \times 10^{-5}$ AU (under specified conditions)		$0.6 \times 10^{-5}$ AU (under specified conditions)
Drift	$1 \times 10^{-4}$ AU/h (under specified conditions)		$5 \times 10^{-4}$ AU/h (under specified conditions)
Linearity 2.5 AU (ASTM standard)		2.0 AU (ASTM standard)	
Eunctions	Example 2 Functions Dual-wavelength detection in the range of 190 nm to 370 nm or upwards		Contour output, spectrum library,
Tunctions	of 371 nm, ratio-chromatogran	of 371 nm, ratio-chromatogram output, wavelength scanning	
Cell	Optical path length: 10 mm; Capacity: 12 $\mu$ L; Withstand pressure: 12 MPa		Optical path length: 10 mm; Capacity:
Cell			10 µL; Withstand pressure: 12 MPa
Cell temperature-control range	5°C above room temperature to 50°C		
Dimensions, weight	W260 × D420 × H1	W260 × D420 × H140 mm, 13 kg	
Power requirements	AC 110 V, 230 V, 16	0 VA, 50/60 Hz	AC 110 V, 230 V, 150 VA, 50/60 Hz

### Preparative Flow Cells (Optional)

Туре	Optical path length	SPD-20A/20V	SPD-M20A
	0.5 mm	228-23405-91	228-34189-91
Variable optical path length	0.2 mm	228-23405-92	228-34189-92
	0.1 mm	228-23405-93	228-34189-93
Fixed optical path length	0.5 mm	228-23406-91	228-34188-91

Refractive Index Detector

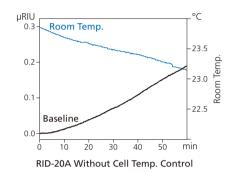
**RID-20A** 



The RID-20A incorporates an auto purge function for the reference cell and a validation support function, consistent with the stability and expandability of Prominence HPLC series.

### Superior Stability Even with a Small Change in Room Temperature

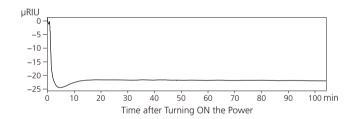
Generally, the performance of refractive index detectors is influenced by room temperature changes. However, the dual-temperature control of the RID-20A's optical system minimizes the influence of a room temperature change to ensure and maintain superior stability.



#### µRIU 0.3 °C 23.5 0.2 Temp. 23.0 E C Room Temp 0.1 2 22.5 Baseline 0.0 10 20 30 40 50 min Ó RID-20A With Cell Temp. Control at 40°C



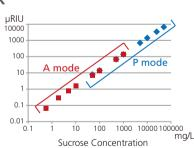
The RID-20A achieves shorter baseline stabilization time after turning ON the power through improved dual-temperature control of the optical system and superior lamp performance. The stable baseline ensures reliable molecular weight distribution analysis.



### From High-Sensitivity Analysis to Preparative Work

Handles all applications from high-sensitivity analysis to preparative LC via the three measurement modes incorporated in the 4-partition detector element:

A (Analytical) mode	From high-sensitivity analysis to general-purpose analysis
P (Preparative) mode	High-concentration analysis and semi-preparative analysis (up to 20 mL/min)
L (Large-scale prep.) mode	Flow selection block *Large-scale preparative analysis (150 mL/min)



### Specifications

	RID-20A (228-45104-xx)		
Refractive index range	1 to 1.75 RIU	Maximum operating flow rate	20 mL/min (150 mL/min with option)
Noise level	2.5 × 10 <sup>-9</sup> RIU max.	Temperature control of cell unit	30 to 60°C
Drift	1 × 10 <sup>-7</sup> RIU/h max.	Cell volume	9 μL
Range	A mode: 0.01 × 10 <sup>-6</sup> to 500 × 10 <sup>-6</sup> RIU	Cell withstand pressure	2 MPa (cell unit)
Kaliye	P and L modes: $1 \times 10^{-6}$ to 5,000 × $10^{-6}$ RIU	Operating temperature range	4 to 35°C
Response	0.05 to 10 sec, 10 steps	Dimensions, weight	W260 × D420 × H140 mm, 12 kg
Polarity switching	Supported	Power requirements	AC 110 V, 230 V, 150 VA, 50/60 Hz
Zero adjustment	Auto zero, optical zero, fine zero	* Hexafluoroisopropanol (HFIP) cannot be used as the mobile	

### **Injector and Valve Lineup**

Autosampler



### Sample Racks

- Sample rack S (228-21046-91) for 1.5 mL vials
- Reagent bottle rack (228-20905) for 15 mL reagent bottles
- Sample rack L (228-21046-92) for 4.0 mL vials
- Sample rack LL (228-39384-91) for 13 mL vials\*1
- Sample rack MTP2 (228-40460-91)\*2

\*1 Sample rack LL is a standard accessory of the SIL-10AP.

\*2 For 96-well microtiter/deep-well plates.

### Sample Coolers (Block Cooling/Heating: 4 to 70°C)

• S (228-45063-91)

• L (228-45064-91)

### Manual Injector Rheodyne 7725 (228-32210-91)

#### Optional Sample Loops (Material: SUS)

Volume	Part Number
100 µL	228-32211-16
200 µL	228-32211-17
500 µL	228-32211-18
1 µL	228-32211-19



### Column Holder (228-45079-91) / Column Holder, SLIM (228-45023-41)

- Capable of holding three columns: two with inner diameters in the range of 20 mm to 50 mm (SLIM: second column is optional<sup>\*1</sup>) and one analytical column.
- Capable of holding four manual selection valves (SLIM: five valves).
- Column Holder Dimensions: W250 × D400 × H465 mm
- Column Holder, SLIM Dimensions: W110 × D500 × H625 mm<sup>\*2</sup>
- \*1 To attach two preparative columns using the SLIM column holder, the optional column clamp assembly (228-17701-94) is required.
   \*2 The SLIM column holder is compatible with the system configurations indicated on pages 20 to 21. For other configurations, contact your Shimadzu sales representative.



Column Holder



Column Holder, SLIM

#### Specifications

	SIL-10AP (228-45057-xx)
Injection method	Loop injection, variable injection volume
Injection-volume setting range	1 to 5,000 mL (standard) 1 to 400 mL (option) 1 to 2,000 mL (option)
Number of processed samples	1.5 mL vials: 100 (60 with cooler installed) 4 mL vials: 80 (50 with cooler installed) 13 mL vials: 25
Number of repeated injections	30 max. per sample
Needle rinsing	Set freely before and after sample injection.
Operating pH range	pH1 to 10
Operating temperature range	4 to 35°C
Dimensions, weight	W260 × D150 × H280 mm, 19 kg
Power requirements	AC 110 V, 230 V, 100 VA, 50/60 Hz

### Reservoir Selection Valves FCV-11AL (228-45048-58) / FCV-11ALS (228-45049-58) / FCV-230AL (228-45163-41)

- Capable of switching solvents using a solenoid valve.
- The FCV-11AL/FCV-11ALS can swith between two solvents. The FCV-11AL can handle for up to three solvent delivery units whereas the FCV-11ALS is used for one unit. It can be controlled from the LC-20AP/20AR or a system controller CBM-20A/20Alite or workstation.
- The FCV-230AL can switch between two solvents (option four solvents). It can be controlled from the LC-20AP/20AR or a system controller CBM-20A/20Alite or workstation.



Low-Pressure Gradient Unit **FCV-200AL** (228-45211-41)

- Low-pressure gradient unit for LC-20AP systems
- Up to four mobile phases can be set up for each solvent delivery unit.
- Also usable as a four-solution solvent switching unit.

FCV-200AL

High-Pressure Flow-Line Selection Valves

### FCV-20AH2 (228-45015-XX) / FCV-12AH (228-45013-91)

- The valve position is controlled by event signal input.
- Valve type: 2-position/6-port rotary valve (recycle valve: 2-position/3-port valve)
- Maximum operating pressure: 34.3 MPa
- Operating pH range: pH1 to 10
- Operating temperature range: 4 to 35°C
- Storing the FCV-12AH in the optional box, VP (228-45060-XX) is useful for reducing the volume of preparative piping, including the recycling flow lines.

#### Degassing Units

### DGU-20A3R (228-45018-XX) / DGU-20A5R (228-45019-XX)

- A low-capacity degassing unit that uses a special fluororesin membrane. (20A3R: 3 flow lines, 20A5R: 5 flow lines)
- The maximum operating flow rate per flow line is 10 mL/min.
- Designed for use in analysis and preparative fractionation, this unit is used only when retention time reproducibility needs to be improved during analysis.

\* When connecting to an LC-20AP, a connection kit must be obtained separately. \* LC-20AR connection kit are required separately when operating flow rate is more than 10 mL/min.

#### Helium Degassing Unit

### **DGU-10B** (228-45067-91)

- Eliminates air bubbles, baseline undulation, drifting, etc. by purging dissolved air from mobile phases.
- The DGU-10B can be used to degas up to four mobile phase solutions with helium gas.
- This unit is switched ON/OFF from the solvent delivery unit or system controller.





FCV-20AH<sub>2</sub>

FCV-12AH



DGU-20A5r



DGU-10B

13

### LC-20AP High-Pressure/Low-Pressure Gradient Preparative System

## A high-pressure gradient preparative system with outstanding flow rate precision!

• With a maximum flow rate of 150 mL/min, this system is capable of automatic continuous fractionation using preparative columns with 50 mm internal diameters.



### Example of High-pressure Gradient Preparative System

#### Main Components

	Product Name	Model Name	P/N
1	System controller	CBM-20A	228-45012-XX
2	Solvent delivery unit	LC-20AP (2 units)	228-45150-4X
3	Gradient mixer for prep	Mixer 14 mL	228-20600-91
4	Reservoir tray		228-45041-91
5	Autosampler	SIL-10AP	228-45057-XX
6	Column holder	Column holder	228-45079-91
7	UV-VIS detector	SPD-20A	228-45003-XX
8	Flow cell for prep	Variable optical path length cell for prep (0.5 mm)	228-23405-91
9	Fraction collector	FRC-10A	228-45070-XX
10	Fraction-collector head with valve		228-24105-91
11	LC workstation	LabSolutions LC Multi LC-PDA	_
12	PC, Monitor and Printer		Local supply

\* Sample vials, a sample rack, fraction tubes, a fraction collector rack, columns, a large-volume sample loop and printer must be obtained separately.

## A low-pressure gradient preparative system with outstanding performance for the cost!

• With a maximum flow rate of 50 mL/min, this system is capable of automatic continuous fractionation using preparative columns with 30 mm internal diameters.



### Example of Low-pressure Gradient Preparative System

#### Main Components

	Product Name	Model Name	P/N
1	System controller	CBM-20A	228-45012-XX
2	Solvent delivery unit	LC-20AP	228-45150-4X
3	Gradient mixer for prep	Mixer 14 mL	228-20600-91
4	Low-pressure gradient unit	FCV-200AL	228-45211-41
5	He degassing unit	DGU-10B	228-45067-XX
6	Bottle cap kit		228-45212-41
7	Reservoir tray		228-45041-91
8	Autosampler	SIL-10AP	228-45057-XX
9	Column holder	Column holder	228-45079-91
10	UV-VIS detector	SPD-20A	228-45003-XX
11	Flow cell for prep	Variable optical path length cell for prep (0.5 mm)	228-23405-91
12	Fraction collector	FRC-10A	228-45070-XX
13	Fraction-collector head with valve		228-24105-91
14	LC workstation	LabSolutions LC Multi LC-PDA	—
15	PC, Monitor and Printer		Local supply

\* Sample vials, a sample rack, fraction tubes, a fraction collector rack, columns, a large-volume sample loop and printer must be obtained separately.

### Low-Pressure Gradient Unit Capable of Gradients Using up to Four Solutions Per Unit

### LC-20AP Quaternary System Forms Gradients with Maximum Four **Solutions Per Unit**

### Achieves Gradient Preparative Fractionation at a Low Cost

Including an FCV-200AL low-pressure gradient unit, designed specifically for LC-20AP systems, enables using a single unit to achieve preparative gradient fractionation, which minimizes initial instrument costs.

### Capable of Low-pressure Gradient for Preparative Flow Rates

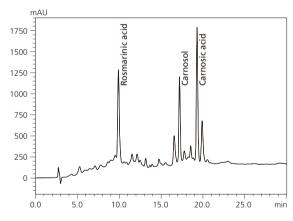
LC-20AP Quaternary is capable of low-pressure gradient for preparative flow rates to 50 mL/min and is suitable for gradient preparative fractionation for semi-preparative analysis.

### **Superior Delivery Precision Ensures Reliable Preparative Data**

Provides excellent reproducibility and accuracy for reliable high preparative fractionation.

### Enables Easier Determination of Mobile Phase Parameters for Method Analysis

Using an LC-20AP Quaternary system, which is capable of forming gradients using up to four solutions per unit, allows efficiently determining mobile phase parameters by trying various mobile phase combinations.





Shim-pack PREP-ODS (250 mmL. × 20 mml.D., 15 µm) A: Water B: Methanol C: 2 % aqueous formic acid solution B Conc. 30 % (0 min) to 95 % (15 to 30 min) C Conc. 5 % Column temperature: Room temperature 200 µL 20.0 mL/min UV 230 nm Rosemary extract

### LC-20AP Quaternary



#### **Specifications**

-	
	LC-20AP Quaternary (LC-20AP + FCV-200AL)
Flow rate setting range	0.01 to 50.00 mL/min
Max. number of mobile phases	Four solutions per delivery unit
Gradient type	Low-pressure gradient
Flow rate accuracy	±1.0 % (given specified conditions)
Concentration accuracy	±2.0 % (given specified conditions)

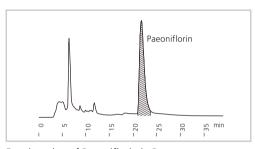
15

### LC-20AP Gradient Analysis / Preparative Switching System

### Achieves Both Gradient Analysis and Gradient Preparative



- This system enables automated continuous preparation with a maximum flow rate of 150 mL/min and a preparative column with an inner diameter of up to 50 mm.
- It is also possible to consider the separation conditions and the load, and evaluate the purity of the fractionated liquid using an analytical column.



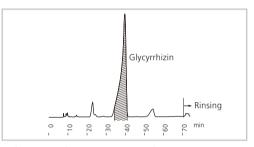
 
 Fractionation
 of Paeoniflorin in Peony

 Column:
 Shim-pack PREP-ODS (250 mmL. x 50 mml.D., 15 μm)

 Mobile phase:
 Acetonitrile/water = 6/1

 Flow rate:
 100 mL/min

 Sample:
 200 mL of peony powder extract (equivalent to 2 g of powder), injected by pump



 
 Refinement of Glycyrrhizin Used for Food Additive Tests

 Column:
 Shim-pack PREP-ODS (250 mmL. x 50 mml.D., 15 μm)

 Mobile phase:
 2% (v/v) acetic acid/acetonitrile = 65/35 Flow rate:

 Sample:
 1 g/100 mL of ammonium glycyrrhizate used for food additive tests, injected by pump

### Example of High-Pressure Gradient Analysis / Preparative System Main Components

	Product Name	Model Name	P/N
1	System controller	CBM-20A	228-45012-XX
2	Solvent delivery unit	LC-20AP (2 units)	228-45150-XX
3	Gradient mixer	Mixer 14 mL	228-20600-91
4	Gradient mixer	Mixer 4.5 mL	228-20601-91
5	Reservoir selection valve	FCV-230AL	228-45163-58
6	Reservoir tray		228-45041-91
7	Autosampler	SIL-10AP	228-45057-XX
8	Manual injector	7725	228-32210-91
9	Column holder	Column holder	228-45079-91
10	UV-VIS detector	SPD-20A	228-45003-XX
11	Preparative cell	Preparative flow cell with variable optical path length (0.5 mm)	228-23405-91
12	Manual column switching valve		228-13000-95
13	Fraction collector	FRC-10A	228-45070-XX
14	Fraction collector head with FRC valve		228-24105-41
15	FRC large-volume kit		228-45116-41
16	LC workstation	LabSolutions LC Multi-PDA	—
17	PC, Monitor and Printer		Local Supply

\* Sample vials, sample racks, collection tubes, preparative racks, columns, preparative sample loops, printers, and other items must be obtained separately.

### LC-20AR Simple Semi-Preparative Recycle System

### Easily Perform Semi-Preparative Recycling



- This is a simple semi-preparative recycle system with no autosampler or fraction collector.
- Perform manual fractionation using a switching valve while viewing the chart.
- Perform fractionation without concern over the size of the collection tube.
- Achieves stable performance as an HPLC for a variety of analyses, such as confirmation of the purity of the fractionated substances, etc.
- Can be upgraded to an automated system by adding components.
  - \* The fractionation column size is up to 20 mm internal diameter. The recommended flow rate range is 0.1 15 mL/min.

### Example of Simple Semi-Preparative Recycle System

#### Main Components

	Product Name	Model Name	P/N
1	Solvent delivery unit	LC-20AR	228-45275-XX
2	20AR recycle kit		228-61068-91
3	Manual recycle valve		228-20401-91
4	Column holder	Column holder	228-45079-91
5	Reservoir tray		228-45041-91
6	Manual injector	7725	228-32210-91
7	Injector holder		228-35657-91
8	UV-VIS detector	SPD-20A	228-45003-XX
9	Preparative cell	Preparative flow cell with variable optical path length (0.5 mm)	228-23405-91

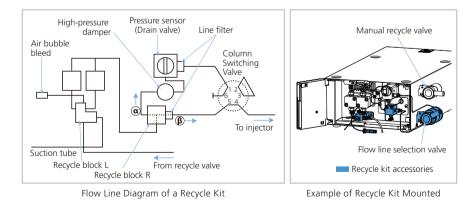
\* Sample vials, sample racks, collection tubes, preparative racks, columns, preparative sample loops, printers, and other items must be obtained separately.

\* When performing the recycling operation, place a mobile-phase bottle directly beside the solvent delivery pump.

Since additional space is required for the reservoir tray or mobile-phase bottle, the actual installation space will be slightly larger than in the photograph.

### 20AR Recycle Kit

- When recycling, short cutting the pump pressure and the damper can prevent diffusion of the peak.
- Can be used as the flow line for analysis without recycling by column switching selection.

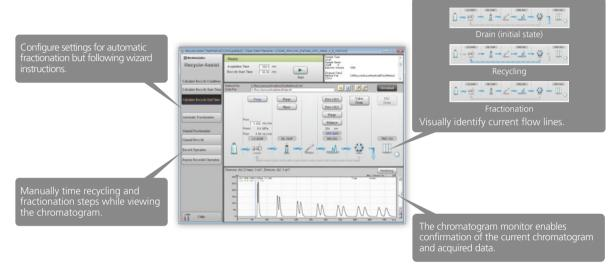


### **Recycle-Assist** — Special Prominence Preparative Recycling Software

### This software is ideal for use with the LC-20AP/LC-20AR preparative recycle systems

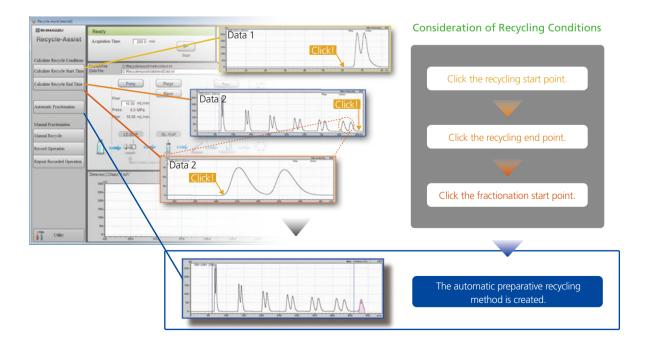
### Perform Automatic Preparative Recycling with a Simple GUI-Based Operating Environment

The graphical user interface (GUI) provides an environment where even novices to preparative recycling can perform operations simply and reliably. Furthermore, only a single main window is used for the workflow from recycling to fractionation, thus reducing the risk of wasting precious samples through setting mistakes.




### Complete Automatic Preparative Recycle Settings in Only a Few Steps

Specify the start and end points for recycling, and even the start point for automatic fractionation, without worrying about complicated settings. Furthermore, the software automatically sets valve switching timing for starting and stopping recycling, which eliminates the need to use complicated time programs. Consequently, even analysts who are inexperienced with fractionation can operate the software with confidence.



### Seamless Transition from Manual to Automatic Preparative Recycling

Recycle-Assist allows the user to perform preparative recycling according to specified settings and to monitor chromatograms in order to perform recycling and fractionation at the desired timing. By recording operations during manual fractionation, the software can save valve switching timing and other user operations in a method file for use in subsequent automatic preparative recycling.



play the recorded operations.

#### Sample System Configuration

Recycle-Assist is special software for the LC-20AR semi-preparative and LC-20AP large-scale preparative recycle systems, based on the following four systems:

- LC-20AP preparative recycle system (manual injector)
- LC-20AP fully automatic preparative recycle system
- LC-20AR preparative recycle system (manual injector)
- LC-20AR fully automatic preparative recycle system

Details and required parts for the respective systems are indicated on the following pages.

\* Note: Recycle-Assist is only compatible with a single detector channel. Detectors cannot be connected to two or more channels. Also, this software is intended only for system control, and does not provide any data processing functions. Chromatogram data is output in ASCII format, so for data processing, spreadsheet software or the special LabSolutions Postrun PC set is required.

19

### **Preparative Recycle System**

### LC-20AP Preparative Recycle System (Manual Injector)

### Standard System for Large-Scale Preparative Recycling!

- Equipped with a manual injector, this recycle system offers a maximum flow rate of 150 mL/min and utilizes large-scale preparative columns with an inner diameter of approx. 50 mm.
- If the elution quantity is 100 mL or more, recycling effectiveness is demonstrated even with semi-preparative columns with an inner diameter of approx. 20 mm.



iviai	viain Components			
	Product Name	Model Name	P/N	
1	System controller	CBM-20A	228-45012-XX	
2	Solvent delivery unit	LC-20AP	228-45150-XX	
3	Line filter assembly	(For LC-20AP recycling)	228-35871-96	
4	Line filter joint	(For LC-20AP recycling)	228-50707	
5	Reservoir tray		228-45041-91	
6	Column holder	Column holder, SLIM	228-45203-41	
7	Optional box, VP		228-45060-XX	
8	High-pressure flow line switching valve (recycling valve)	FCV-12AH	228-45013-91	
9	(FCV-12AH replacement part)	Rotor assembly, 3-port valve (1 mm groove)	228-21217-96	
10	(FCV-12AH replacement part)	Stator assembly, 3-port valve	228-21220-92	
11	Manual injector	7725	228-32210-91	

Example of a Large-Scale Preparative Recycle System (Manual Injector)

14 Fraction collector FRC-10A 228-45070-XX 15 Fraction collector head with valve 228-24105-91 16 Software for recycling preparative HPLC systems Recycle-Assist 228-45192-91

SPD-20A

Preparative cell with variable optical path length (0.5 mm)

228-45003-XX

228-23405-91

Note 1: It can connect to two detectors such as the SPD-20A UV-VIS detector and the RID-20A differential refractive index detector. (Chromatogram data from non-Shimadzu detectors can also be read in by inserting an A/D board (223-04202-91) into the CBM-20A.)
\* Sample vials, sample racks, preparative tubes, preparative racks, columns, preparative sample loops, a PC, and a printer are separately required. (For details on the respective

UV-VIS detector (Note

Preparative cell

specifications, contact your Shimadzu sales representative.)

\* When performing the recycling operation, place a mobile-phase bottle directly beside the solvent delivery pump. Since additional space is required for the reservoir tray or mobile-phase bottle, the actual installation space will be slightly larger than in the photograph

### LC-20AP Fully Automatic Preparative Recycle System

### Fully Automatic System for Large-Scale Preparative Recycling!

12

13

- This fully automatic recycle system offers a maximum flow rate of 150 mL/min and utilizes large-scale preparative columns with an inner diameter of approx. 50 mm. It is capable of highly cost-efficient separation and purification.
- If the elution quantity is 100 mL or more, recycling effectiveness is demonstrated even with semi-preparative columns with an inner diameter of approx. 20 mm.



### Example of Fully Automatic for Large-Scale Preparative Recycling Main Components

	Product Name	Model Name	P/N
1	System controller	CBM-20A	228-45012-XX
2	Solvent delivery unit	LC-20AP	228-45150-XX
3	Line filter assembly	(For LC-20AP recycling)	228-35871-96
4	Line filter joint	(For LC-20AP recycling)	228-50707
5	Reservoir tray		228-45041-91
6	Column holder	Column holder, SLIM	228-45203-41
7	Optional box, VP		228-45060-XX
8	High-pressure flow line switching valve (recycling valve)	FCV-12AH	228-45013-91
9	(FCV-12AH replacement part)	Rotor assembly, 3-port valve (1 mm groove)	228-21217-96
10	(FCV-12AH replacement part)	Stator assembly, 3-port valve	228-21220-92
11	Manual injector	7725	228-32210-91
12	UV-VIS detector (Note 1)	SPD-20A	228-45003-XX
13	Preparative cell	Preparative cell with variable optical path length (0.5 mm)	228-23405-91
14	Fraction collector	FRC-10A	228-45070-XX
15	Fraction collector head with valve		228-24105-91
16	Software for recycling preparative HPLC systems	Recycle-Assist	228-45192-91

Note 1: It can connect to two detectors such as the SPD-20A UV-VIS detector and the RID-20A differential refractive index detector. (Chromatogram data from non-Shimadzu detectors can also be read in by inserting an A/D board (223-04202-91) into the CBM-20A.)

\* Sample vials, sample racks, preparative tubes, preparative racks, columns, preparative sample loops, a PC, and a printer are separately required. (For details on the respective specifications, contact your Shimadzu sales representative.)

\* When performing the recycling operation, place a mobile-phase bottle directly beside the solvent delivery pump. Since additional space is required for the reservoir tray or mobile-phase bottle, the actual installation space will be slightly larger than in the photograph.

### LC-20AR Semi-Preparative Recycle System (Manual Injector)

### Standard Semi-Preparative System!

- This recycle system offers a maximum flow rate of 20 mL/min and utilizes semi-preparative columns with an inner diameter of up to 20 mm.
- The effective recycling elution volume is typically 35 mL or greater.
- The 20AR Recycle Kit minimizes the dispersion of sample components from the column (see page 17).



Example of a Semi-Preparative	Recycle Sys	stem (Manual I	njector)
Main Components			

	Product Name	Model Name	P/N
1	System controller	CBM-20A	228-45012-XX
2	Solvent delivery unit LC-20AR		228-45275-XX
3	20AR recycle kit		228-61068-91
4	Reservoir tray		228-45041-91
5	Column holder	Column holder, SLIM	228-45203-41
6	Optional box, VP		228-45060-XX
7	7 High-pressure flow line switching valve (recycling valve) FCV-12AH		228-45013-91
8	(FCV-12AH replacement part) Rotor assembly, 3-port valve (0.5 mm groove)		228-21217-95
9	Manual injector 7725		228-32210-91
10	UV-VIS detector (Note 1)	SPD-20A	228-45003-XX
11	Preparative cell	Preparative cell with variable optical path length (0.5 mm)	228-23405-91
12	Fraction collector FRC-10A		228-45070-XX
13	Fraction collector head with valve		228-24105-91
14	Software for recycling preparative HPLC systems	Recycle-Assist	228-45192-91

Note 1: It can connect to two detectors such as the SPD-20A UV-VIS detector and the RID-20A differential refractive index detector. (Chromatogram data from non-Shimadzu detectors can also be read in by inserting an A/D board (223-04202-91) into the CBM-20A.)
\* Sample vials, sample racks, preparative tubes, preparative racks, columns, preparative sample loops, a PC, and a printer are separately required. (For details on the respective

- specifications, contact your Shimadzu sales representative.)
- \* When performing the recycling operation, place a mobile-phase bottle directly beside the solvent delivery pump. Since additional space is required for the reservoir tray or mobile-phase bottle, the actual installation space will be slightly larger than in the photograph

### LC-20AR Fully Automatic Semi-Preparative Recycle System

- This recycle system offers a maximum flow rate of 20 mL/min and utilizes semi-preparative columns with an inner diameter of up to 20 mm. It is capable of highly cost-efficient separation and purification.
- The effective recycling elution volume is typically 35 mL or greater.
- The 20AR Recycle Kit minimizes the dispersion of sample components from the column (see page 17).



### Example of a Fully Automatic Semi-Preparative Recycle System Main Components

	Product Name	Model Name	P/N
1	System controller	CBM-20A	228-45012-XX
2	Solvent delivery unit	LC-20AR	228-45275-XX
3	20AR recycle kit		228-61068-91
4	Reservoir tray		228-45041-91
5	Column holder	Column holder, SLIM	228-45203-41
6	Optional box, VP		228-45060-XX
7	High-pressure flow line switching valve (recycling valve)	FCV-12AH	228-45013-91
8	(FCV-12AH replacement part)	Rotor assembly, 3-port valve (0.5 mm groove)	228-21217-95
9	Autosampler	SIL-10AP	228-45057-XX
10	UV-VIS detector (Note 1)	SPD-20A	228-45003-XX
11	Preparative cell	Preparative cell with variable optical path length (0.5 mm)	228-23405-91
12	Fraction collector	FRC-10A	228-45070-XX
13	Fraction collector head with valve		228-24105-91
14	Software for recycling preparative HPLC systems	Recycle-Assist	228-45192-91

Note 1: It can connect to two detectors such as the SPD-20A UV-VIS detector and the RID-20A differential refractive index detector. (Chromatogram data from non-Shimadzu detectors can also be read in by inserting an A/D board (223-04202-91) into the CBM-20A.)

\* Sample vials, sample racks, preparative tubes, preparative racks, columns, preparative sample loops, a PC, and a printer are separately required. (For details on the respective specifications, contact your Shimadzu sales representative.)

When performing the recycling operation, place a mobile-phase bottle directly beside the solvent delivery pump. Since additional space is required for the reservoir tray or mobile-phase bottle, the actual installation space will be slightly larger than in the photograph.

### Crude2Pure (Automated Purification LC system)

### Flexible System Configurations

### Basic Crude2Pure System (Single Recovery System)

• This is the simplest Crude2Pure system. The trapping system can process up to four samples and the recovery system two samples. (Expansion to a multi system is possible.)



### Multi Recovery System Supporting Multi-sample Processing

• This is recommended for multi-sample processing. The sample concentrated by the single trapping system is processed continuously by the multi recovery system. The recovery system accommodates up to 48 samples. The dedicated software, which is compatible with open access, allows setting of the trapping columns to the recovery system during operation.



### Expansion from the Basic System (Multi Trapping / Recovery System)

• If more throughput is required, the trapping system and the recovery system can be expanded to a multi system by adding rack changers, etc.



### Single Recovery System

P/N	Description	Qty
228-45012-XX	CBM-20A System Controller	2
228-45150-XX	LC-20AP Solvent Delivery Unit	2
228-45163-XX	FCV-230AL Reservoir Switching Valve	2
228-45057-XX	SIL-10AP Autosampler	1
228-45153-XX	Trapping Module	1
228-45041-91	Reservoir Tray	1
228-56466-41	Trapping System Accessory ASSY	1

P/N	Description	Qty
228-45150-XX	LC-20AP Solvent Delivery Unit	2
228-45163-XX	FCV-230AL Reservoir Switching Valve	3
228-45155-XX	Recovery Controller	1
228-45154-XX	Recovery Station	1
228-45060-XX	Optional Box, VP	1
228-45014-91	FCV-14AH Column Switching Valve	2
228-45041-91	Reservoir Tray	1
228-56476-41	Recovery System Accessory ASSY	1

Requires trapping columns, trapping column racks, powder vials, and a PC, which can be obtained separately.

The PC and Open Solution Crude2Pure can be shared by the trapping system and recovery system. The trapping system can be upgraded to a multi trapping by adding a Rack Changer/P.

The recovery system can be upgraded to a multi recovery by adding a Rack Changer/P and two recovery modules.

### Multi Recovery System

P/N	Description	Qty
228-45012-XX	CBM-20A System Controller	2
228-45150-XX	LC-20AP Solvent Delivery Unit	2
228-45163-XX	FCV-230AL Reservoir Switching Valve	2
228-45057-XX	SIL-10AP Autosampler	1
228-45153-XX	Trapping Module	1
228-45041-91	Reservoir Tray	1
228-56466-41	Trapping System Accessory ASSY	1

P/N	Description	Qty
228-45150-XX	LC-20AP Solvent Delivery Unit	2
228-45163-XX	FCV-230AL Reservoir Switching Valve	3
228-45155-XX	Recovery Controller	1
228-45154-XX	Recovery Station	3
228-45060-XX	Optional Box, VP	1
228-45156-XX	Rack Changer/P	1
228-45014-91	FCV-14AH Column Switching Valve	2
228-45041-91	Reservoir Tray	1
228-56476-41	Recovery System Accessory ASSY	1

Requires trapping columns, trapping column racks, powder vials, and a PC, which can be obtained separately. The PC and Open Solution Crude2Pure can be shared by the trapping system and recovery system. The trapping system can be upgraded to a multi trapping by adding a Rack Changer/P.

### Multi Trapping / Recovery System

P/N	Description	Qty
228-45012-XX	CBM-20A System Controller	2
228-45150-XX	LC-20AP Solvent Delivery Unit	2
228-45163-XX	FCV-230AL Reservoir Switching Valve	2
228-45057-XX	SIL-10AP Autosampler	1
228-45153-XX	Trapping Module	1
228-45156-XX	Rack Changer/P	1
228-45041-91	Reservoir Tray	1
228-56466-41	Trapping System Accessory ASSY	1

P/N	Description	Qty
228-45150-XX	LC-20AP Solvent Delivery Unit	2
228-45163-XX	FCV-230AL Reservoir Switching Valve	3
228-45155-XX	Recovery Controller	1
228-45154-XX	Recovery Station	3
228-45060-XX	Optional Box, VP	1
228-45156-XX	Rack Changer/P	1
228-45014-91	FCV-14AH Column Switching Valve	2
228-45041-91	Reservoir Tray	1
228-56476-41	Recovery System Accessory ASSY	1

Requires trapping columns, trapping column racks, powder vials, and a PC, which can be obtained separately. The PC and Open Solution Crude2Pure can be shared by the trapping system and recovery system.

### **Preparative LC System Selection Guide**

### Multiple system configurations are available to suit all fractionation needs. Simple system **Basic specifications** (recycling not required) 1.001001 12-Large-scale For both analysis and fractionation for fractionation laboratory use (approx. 2000 mg max.) LC-20AP Recycling also required (elution volume 200 mL min.) **Basic specifications** (recycling not required) Max. quantity of Semi-preparative scale test sample for laboratory use (as a guide) (approx. 300 mg max.) Standard specifications ▶ for recycle fractionation LC-20AR (elution volume 35 mL min.) Basic specifications 1205 13 121 Conventional scale (approx. 20 mg max.) LC-20AT/10Ai Inert specifications

Simple preparative Simple recycle For simple recycling system with preparative Þ manual injector system Standard preparative Automated Gradient For system with preparative preparative For gradient automation autosampler system system Analytical / Gradient analytical / fractionation gradient preparative For gradient switching system switching system For recycling Gradient analytical / Analytical / gradient preparative / preparative recycle preparative recycle For recycling Analytical switching system also required switching Powderization of For gradient system Recycle target compounds Gradient preparative / preparative For gradient Analytical preparative recycle system also required switching system Standard semipreparative system Crude2Pure System Simple semi-Standard semi-Basic preparative specifications preparative recycle system for recycling recycle system Prominence standard system Refer to the Prominence Series catalog LC-10Ai inert automated system

Purification and powderization of fraction

Contact your Shimadzu sales representatives for details about configurations, specifications, etc.

25

### Scale-Up Columns

#### Shim-pack PRC/MRC/HRC Series

Shim-pack Name	Stationary Phase	Length × Inner Diameter (mm), Particle Diameter (mm)	P/N
MRC-ODS	Octadecyl	250 × 6, 15	228-23464-92
PRC-ODS	Octadecyl	250 × 20, 15	228-23464-93
PRC-ODS(K)	Octadecyl	250 × 30, 15	228-23464-94
PRC-ODS(L)	Octadecyl	250 × 50, 15	228-23464-95
HRC-ODS	Octadecyl	250 × 4.6, 5	228-23463-92
PRC-ODS(H)	Octadecyl	250 × 20, 5	228-23464-91
MRC-SIL	Silica	250 × 6, 15	228-23461-92
PRC-SIL	Silica	250 × 20, 15	228-23461-93
PRC-SIL(K)	Silica	250 × 30, 15	228-23461-94
PRC-SIL(L)	Silica	250 × 50, 15	228-23461-95
HRC-SIL	Silica	250 × 4.6, 5	228-23461-92
PRC-SIL(H)	Silica	250 × 20, 5	228-23461-91

\* Ce (octyl), TMS (trimethyl), NH2 (aminopropyl), and CN (cyanopropyl) stationary phases and guard columns are also available. Contact your Shimadzu representative for details.

#### Shim-pack PREP Series

Shim-pack Name	Stationary Phase	Length × Inner Diameter (mm), Particle Diameter (mm)	P/N
	it Octadecyl	250 × 20, 5	- 228-17888-91
PREP-ODS(H)kit		250 × 4.6, 5	
PREP-ODS	Octadecyl	250 × 20, 15	228-00815-91
PREP-ODS(K)	Octadecyl	250 × 30, 15	228-18319-91
PREP-ODS(L)	Octadecyl	250 × 50, 15	228-18320-91
	Silica	250 × 20, 5	228-17887-91
PREP-SIL(H)kit	SIIICa	250 × 4.6, 15	
PREP-SIL	Silica	250 × 20, 15	228-00814-91
PREP-SIL(K)	Silica	250 × 30, 15	228-18273-91
PREP-SIL(L)	Silica	250 × 50, 15	228-18274-91

\* Cs (octyl), TMS (trimethyl), NH2 (aminopropyl), CN (cyanopropyl), and Ph (phenyl) stationary phases and guard columns are also available. Contact your Shimadzu representative for details.

#### Shim-pack GPC Series (Non-aqueous Size Exclusion)

Shim-pack Name	Exclusion Limit Molecular Weight	Length × Inner Diameter (mm)	P/N
GPC-2003C	70,000	300 × 20	228-23343-94
GPC-20025C	20,000	300 × 20	228-23343-93
GPC-2002C	5,000	300 × 20	228-23343-92
GPC-2001C	1,500	300 × 20	228-23343-91
GPC-2000CP	Guard column	50 × 8	228-20812-95

\* The GCP-2000C series is used with chloroform mobile phases. The GPC-2000 series is available for use with THF mobile phases.



### Fraction Collector Heads, Racks, and Collection Tubes for the FRC-10A Fraction Collector (Optional)

	Fraction Collector Head	Rack	Collection Tubes
Large-scale fractions		Large-volume kit (includes the items shown below) (228-45116-41) Rack chassis 5 collection tubes Mount Tray	Commercial reagent bottles (500 to 1,000 mL) can be used.
Semi-large fractions	Fraction collector head with valve (228-24105-41)	Rack No. 3: 16 fractions (228-25313-91) Rack No. 2A: 64 fractions (228-25311-91)	50-mL vials (glass)       50-mL vials (polypropylene)         (228-25318-91)       (228-25321-91)         (78 (length) × 35 (outer diameter)       (75 (length) × 35 (outer diameter) mm)         mm)       20 per set         20 per set       (228-25316-91)         (165 (length) × 18       (150 (length) × 18         (105 (length) × 18       (outer diameter) mm)         (outer diameter) mm)       (outer diameter) mm)         100 per set       100 per set
		Sample cooler L: 50 fractions (228-45064-91)	4-mL vials (glass)       5-mL vials (polypropylene)         (228-21287-91)       (228-25322-91)         (45 (length) × 15 (outer       (45 (length) × 15 (outer         diameter) mm)       diameter) mm)         100 per set       100 per set
Small fractions		Rack No. 1: 144 fractions (228-25310-91)	3.5-mL test tubes (glass) 4.5-mL test tubes (228-25315-91) (polypropylene) (75 (length) × 10 (outer (228-25319-91) diameter) mm) (75 (length) × 10 (outer diameter) mm)
	Fraction collector head (228-25169-41)	Rack No. 5: 120 fractions (228-25314-91)	350 per set

• A "fraction collector head with valve" allows the eluate to be switched between the fraction side and the drain side using a 3-way solenoid valve. Use this model with standard fractionation to make full use of the FRC-10A's functionality.

• A "fraction collector head" (i.e., without a valve) continuously directs the eluate to the fraction side without using a solenoid valve. It is used for micro-volume fractionation.

27





Shimadzu Corporation www.shimadzu.com/an/ Company names, product/service names and logos used in this publication are trademarks and trade names of Shimadzu Corporation or its affiliates, whether or not they are used with trademark symbol "TM" or "@". Third-party trademarks and trade names may be used in this publication to refer to either the entities or their products/services. Shimadzu disclaims any proprietary interest in trademarks and trade names other than its own.

For Research Use Only. Not for use in diagnostic procedures. The contents of this publication are provided to you "as is" without warranty of any kind, and are subject to change without notice. Shimadzu does not assume any responsibility or liability for any damage, whether direct or indirect, relating to the use of this publication.

> © Shimadzu Corporation, 2015 Printed in Japan 3655-10410-20ANS